



# First Class Continuing Education Worldwide Equine Workshops

## North America Autumn 2025



#### INDUSTRY PARTNERS

**Global Industry Partners** 

North America Industry Partners









"VetPD's Online Learning is the single best quality and value-for-money out there, worldwide.

Nothing else comes even close!"

Dr. Bruce Bladon, Donnington Grove Equine Vets, UK

#### VETERINARY PARTNERS





























#### Ultrasound-Guided Orthopedic Injection Techniques & Therapies

Fri 17 - Sat 18 October Chicago Equine Medical Center, Chicago, IL

This course was developed for equine practitioners to enhance their knowledge and especially their practical skills of performing ultrasound-guided orthopaedic injections and ultrasoundassisted surgical techniques. Between both afternoons, 7 hours of practical sessions will provide the opportunity to train many different injection techniques on equine specimens and anatomic replica simulators in true small-groups (2 - 4 vets per ultrasound machine).

Dr. Wade Tenney BS, DVM, Dipl.ACVSMR - Tufts University, MA, USA

MVB, MSc, DVMS, FHEA, Dipl.ECVS, MRCVS — University of Liverpool, UK Dr. David Stack

Dr. Suzanne Brenner DVM - Pioneer Equine Hospital, Oakdale, CA, USA





#### Orthopedic Radiography & Comparative Imaging for Advanced Practitioners

Fri 12 - Sat 13 September Moore Equine Veterinary Centre, Calgary, AB

Musculoskeletal imaging is discussed by comparing radiography with other complementary imaging modalities accessible to equine practitioners (especially ultrasound, but also MRI, CT and PET) through which additional information can be gained. The 9 hours of wetlabs (x-ray and ultrasound) on live horses and multi-modality case discussions provide plenty of opportunity for attendees to further develop their radiography, ultrasound and image interpretation skills under the supervision of equine diagnostic imaging clinicians.


Dr. Myra Barrett DVM, MS, BA, Dipl.ACVR, Dipl.ACVR-EDI — Colorado State University, USA Dr. Sydney Gibson BS, DVM, DACVR, DACVR-EDI - Texas A&M University, USA

### Poor Performance Diagnostic Skills Workshop – Orthopedic & Respiratory Conditions

Fri 24 - Sat 25 October Southern Crescent Equine Service, Atlanta, GA

This Skills Workshop, new for 2025, comprises a program of 9 hours of practical sessions designed to equip veterinarians with the practical toolkit for investigation of both orthopedic and cardiorespiratory causes of poor performance, and to get the results that will lead to a definitive diagnosis. Attendees will join hands-on, small-group sessions with live horses and simulators unique to VetPD courses, covering clinical exercise testing, static and dynamic respiratory endoscopy, ridden horse assessment, objective gait analysis, saddle fit assessment, ultrasound-

**Dr. Erin Contino** MS, DVM, Dipl.ACVSMR - Colorado State University, USA Dr. Mary Durando Dr. Meghann Lustgarten DVM, Dipl.ACVR, Dipl.ACVR-EDI, Dipl.ACVSMR — Consultant, USA







# Arabian Nights: Omani Desert, Culture & Beach Boutique CE Experience

6 Days of Expert Lectures, Case Discussions & Unforgettable Desert-to-Coast Exploration

November 2 - 8, 2025

ANDREA BISCHOFBERGER - PD, Dr. med. vet., PhD, Dipl.ACVS/ECVS, Dipl.ECVDI
HARRY CARSLAKE - MA, VetMB, PhD, Dipl.ACVIM, Dipl.ECEIM, SFHEA, MRCVS

SAMA Al Wasil Desert Camp & Shangri-La Barr Al Jissah Muscat, Oman





## Hindlimb Lameness Diagnostics & Therapeutics Workshop

Fri 19 - Sat 20 September Chaparral Veterinary Medical Center, Phoenix, AZ

Developed for equine veterinarians who have experience with lameness investigations, this practical course provides a critical overview of possible causes of hindlimb lameness, diagnostic anesthetic strategies and how to interpret nerve and joint block results, via a regio-anatomic approach. Discussions on the upper hindlimb as a cause of lameness (hip joint, pelvic and sacroiliac problems) and on systemic and intra-articular joint therapies will round the course off. The 7 hours of practical and case-based sessions will give attendees plenty of opportunity to further their practical skills on live horses and limb specimens in small groups (2 - 4 people per ultrasound machine).

Dr. Lauren Schnabel Dr. Cooper Williams Dr. Kevin Keegan DVM, PhD, Dipl.ACVS, Dipl.ACVSMR — North Carolina State University, NC, USA VMD, Dipl.ACVSMR, Certified ISELP Instructor — Equine Sports Medicine of Maryland, USA

DVM, MS, Dipl.ACVS — University of Missouri, MO, USA





#### Oral Dental Extraction Techniques (max. 24 vets)

Fri 10 - Sat 11 October Pilchuck Veterinary Hospital, Seattle, WA

This 2-day highly practical boutique course (max. 24 attendees) is aimed at practitioners with a good working knowledge in equine dentistry who want to learn about various oral dental extraction techniques and how to apply them clinically. The specialists will share tips/tricks and pearls of wisdom especially during the 7 hours of practical sessions on equine specimens in true small groups (2 - 3 vets per specimen).

Dr. Brad Tanner Dr. Leah Limone DVM, Dipl.AVDC-EQ — Rood & Riddle Equine Hospital, USA DVM, Dipl.AVDC-EQ — Northeast Equine Veterinary Dental Services, USA


#### **Advances in Equine Podiatry Workshop**

Fri 14 - Sat 15 November Mid-Atlantic Equine Medical Center, Princeton, NJ

This course approaches the subject of farriery and therapeutic shoeing in a scientific and as objective way as possible by reporting established facts and recent, cutting-edge findings from scientifically sound clinical studies. The anatomy, physiology and biomechanics of the foot will be covered, followed by lectures on trimming, shoeing, different shoe types, what effect they have on the foot, how to examine the foot and how to deal with specific foot problems. The 7 hours of practical sessions will give attendees plenty of opportunity to put theory into practice on live horses and limb specimens in small groups (2 vets per specimen) and to discuss all aspects of foot trimming, shoeing, foot radiography and general farriery with the specialists.

Dr. Scott Fleming Ben Barhorst DVM, CF — Rood & Riddle Equine Hospital, USA CJF — Rood & Riddle Equine Hospital, USA





#### Musculoskeletal Ultrasound for Equine Practitioners

Fri 7 - Sat 8 November Tennessee Equine Hospital, near Nashville, TN

This course provides equine practitioners with the knowledge and especially the practical skills to competently and confidently identify frequently encountered equine musculoskeletal conditions affecting the front- and hindlimbs of the horse. The 7 hours of practical sessions in true small groups (2 - 4 vets per ultrasound machine) will provide attendees with extensive opportunity to hone their scanning skills at the following stations on live horses: Machine set-up, frog, heel & pastern, digital flexor tendon sheath & annular ligament, fetlock region, flexor tendons & check ligaments, suspensory ligament (FL vs. HL), tarsus & tarsal sheath and the stifle joint region.

Dr. Carol GillisDVM, PhD, Dipl.ACVSMR – Equine Ultrasound, USADr. Wade TenneyBS, DVM, Dipl.ACVSMR – Tufts University, USA

Dr. Sydney Gibson BS, DVM, Dipl.ACVR, Dipl.ACVR-EDI – Texas A&M University School of Veterinary Medicine, USA

#### Beyond Basics: Practical Advanced Medical Ultrasound

Fri 21 - Sat 22 November Manning Equine Veterinary Services, Toronto, ON

This course is suitable for equine practitioners who want to expand their practical skills on how to examine the equine abdomen (detailed evaluation, colic FLASH exam & US-guided biopsy techniques), thorax incl. pleural drainage, eye, jugular vein etc. ultrasonographically. The panel of internationally renowned specialists will share common diagnostic pitfalls, erroneous image interpretations and practical tips with the attendees during the 5 hours of workshops on live horses.

Dr. Katherine ChopeBA, VMD, Dipl.ACVSMR — University of Pennsylvania, USADr. Mary DurandoDVM, PhD, Dipl.ACVIM — Equine Sports Medicine Consultants, USA





# Equine Head Trauma/Conditions & Sinus Access – A Practitioner's Approach


Fri 14 – Sat 15 November Chino Valley Equine Hospital, Los Angeles, CA

Head trauma/conditions are frequently encountered by 1st opinion veterinarians and a significant number of these cases can be appropriately dealt with in the field and don't require specialized equipment. This 2-day highly practical course covers head wounds, facial & jaw fractures, sinus & guttural pouch problems, oral & tongue lacerations, nasofrontal suture periostitis, oral and nasal foreign bodies etc.. The panel of internationally renowned specialists will discuss in detail how to triage horses appropriately and which cases can be treated within your own practice setting. The 7 hours of practical sessions will give attendees plenty of opportunity to further their practical skills in small groups (2-3 attendees per specimen).

Dr. Brad Tanner Dr. James Carmalt BS, DVM, Dipl.AVDC-EQ — Rood & Riddle, KY, USA
MA, VetMB, MVetSc, PhD, FRCVS, Dipl.ABVP, Dipl.AVDC, Dipl.ACVSMR, Dipl.ACVS
— University of Saskatchewan, SK, Canada



# ALPINE ADVENTURE: AUSTRIAN SNOWSPORTS BOUTIQUE CE EXPERIENCE



17th - 22nd January, 2026

SPA HOTEL SEIBLISHOF \*\*\*\*
ISCHGL, NEAR INNSBRUCK, AUSTRIAN ALPS

5 Days of Lectures, Case-Discussions & Skiing

CHRISTOPH LISCHER - Dr.Med.Vet., Dipl.ECVS, Assoc.Member ECVDI, MRCVS
MATHIJS THEELEN - DVM, PhD, Dipl.ECEIM, EBVS







#### Wetlab Attendee Feedback



"Extremely Informative and Practical..Appreciate everyone so nice and willing to answer questions. Wonderful Experience"

**Taylor King Royalty Veterinary Services, TX**(Beyond Basics in Mare Reproduction,
Texas, 2022)



"Great learning opportunity. The hands-on experience was amazing and the small groups and personalized attention made it great."

Rafael Gomez
McKee-Pownall Equine Services, ON
(Beyond Basics: Modern Diagnostic
& Therapeutic Techniques in Equine Dentistry,
Toronto, 2023)



"It was a wonderful lowkey learning environment. The instructors were skilled and had thoughtful, well thought out lectures."

**Bess Darrow Tune Ups Veterinary Equine Dentistry, FL**(Oral Dental Extraction Techniques,
Florida, 2022)



"My goal was to sharpen skills I use in my practice and be exposed to different approaches for Ultrasound -Guided injections. Goal was fulfilled!"

Andy Kaneps
Kaneps Equine Sports Med & Surgery, MA
(Ultrasound-Guided Inkection techniques
& Therapies, New Jersey, 2022)



### **Upcoming Destination Events**



November 2 - 8, 2025 Arabian Nights Boutique Experience - Sama Al Wasil Desert Camp, near Muscat, Oman

November 16 - 22, 2025 All-Inclusive Safari Event - Dinokeng Game Reserve, near Johannesburg, South Africa

January 17 - 22, 2026 Alpine Adventure - Austrian Snowsports Boutique Equine CE Experience - Spa Hotel Seiblishof\*\*\*\*, Ischgl, near Innsbruck, Austrian Alps

### 2025 Courses/Workshops

USA	September 19 - 20	Hindlimb Lameness Diagnostics & Therapeutics Workshop	Chaparral Veterinary Medical Center, Phoenix, AZ
	October 10 - 11	Equine Oral Dental Extraction Techniques	Pilchuck Veterinary Hospital, Seattle, WA
	October 17 - 18	Ultrasound-Guided Orthopedic Injection Techniques & Therapies	Chicago Equine Medical Center, Chicago, IL
	October 24 - 25	Poor Performance Diagnostic Skills Workshop – Orthopedic & Respiratory Conditions	Southern Crescent Equine Services, Atlanta, GA
	November 7 - 8	Musculoskeletal Ultrasound for Equine Practitioners	Tennessee Equine Hospital, near Nashville, TN
	November 14 - 15	Advances in Equine Podiatry Workshop	Mid-Atlantic Equine Medical Center, Princeton, NJ
	November 14 - 15	Equine Head Trauma/Conditions & Sinus Access	Chino Valley Equine Hospital, Los Angeles, CA
Canada	September 12 -13	Orthopedic Radiography & Comparative Imaging for Advanced Practitioners	Moore Equine Veterinary Centre, Calgary, AB
	November 21 - 22	Beyond Basics: Practical Advanced Medical Ultrasound	Manning Equine Veterinary Services, Toronto, ON



## All-inclusive Safari Event

25 hrs Safari; 30+ hrs of lectures/case discussions & 30+ hrs of wetlabs on live horses/specimens

16 - 22 November 2025, Dinokeng Game Reserve, South Africa

(1h from Johannesburg Airport)

Natasha Werpy Harold Schott Henk van der Veen Annette Petersen Christina Eberhardt Graeme Piketh DVM, Dipl.ACVR — Ocala Equine Hospital, USA
DVM, PhD, Dipl.ACVIM — Michigan State University, USA
DVM, Cert.ISELP — Lingehoeve Diergeneeskunde, The Netherlands
Dr.Med.Vet., Dipl.ACVD — Michigan State University, USA
DVM, Dr.med.vet, Dipl.ACVIM — University of Pretoria, South Africa
BVSc, MSc, MMedVet (Equine Internal Medicine) — University of Pretoria, South Africa





- Dermatology
- Orthopaedics & Lameness Diagnostics
- Musculoskeletal Ultrasound
- Radiography & Radiology
- Advanced Imaging
- Internal Medicine

